Written by Citizen Action of Wisconsin Press Friday, 24 July 2020 14:17

http://newiprogressive.com/images/stories/S5/unemployment-virus-outbreak-dp-s5.jpg



New Report shows loss of \$600-per-week benefit will lead to over 65,000 additional jobs lost. Every metropolitan area to see substantial job loss as families lose funds.

STATEWIDE: On a media webinar today Citizen Action of Wisconsin was joined by State Senator La Tonya Johnson to release a new report showing the economic consequences of a failure of Congress to extend the \$600-per-week benefit for out-of-work and partially working Wisconsinites.

Without a renewal by Congress and the President, the benefits will expire on Saturday in Wisconsin. Republicans in Washington remain gridlocked, and will not make a counter proposal to House Democrats (who passed an unemployment extension in May) until next week at the earliest.

A video recording of the news conference is available here.

The report breaks down the economic impact of cutting the \$600-per-week federal funding stimulus for major Wisconsin metropolitan areas. Over 200,000 Wisconsin unemployed workers and underemployed workers participating in Work-Share programs will lose more than half of their family incomes. Taking this money out of the pockets of working families across Wisconsin will have a cascading impact on local economies, cutting demand for groceries, auto

Friday, 24 July 2020 14:17 repairs, and other basic services, damaging already struggling businesses and forcing

additional layoffs. It will also force many to go without enough food and other basics, and spark an unprecedented wave of evictions and foreclosures.

Key Findings

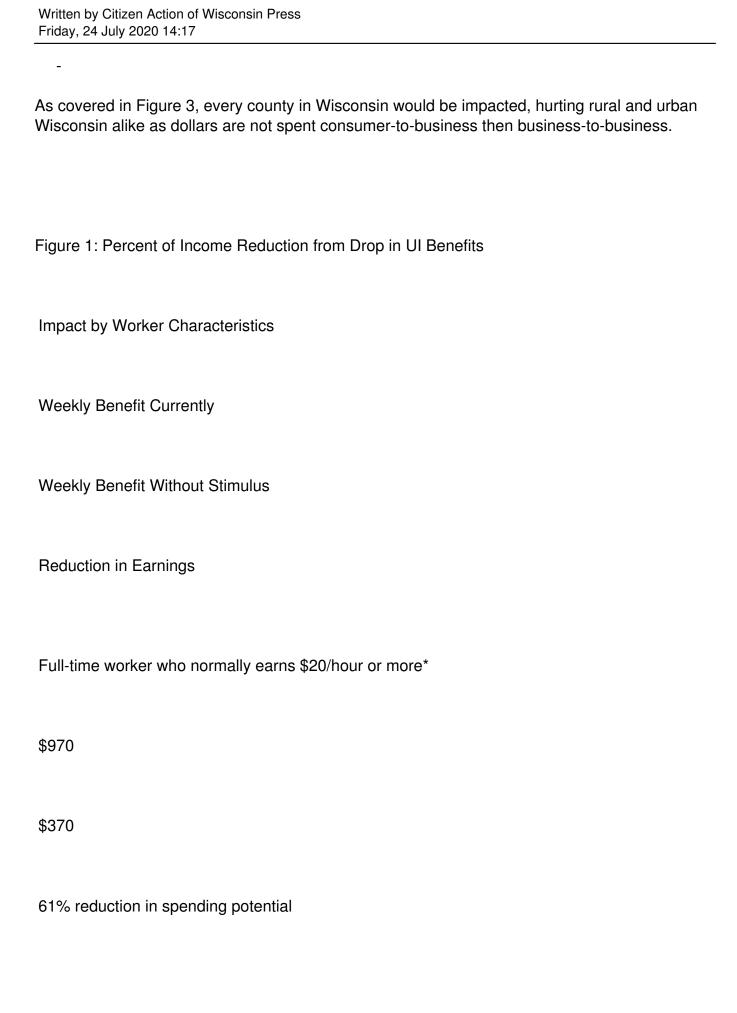
Written by Citizen Action of Wisconsin Press

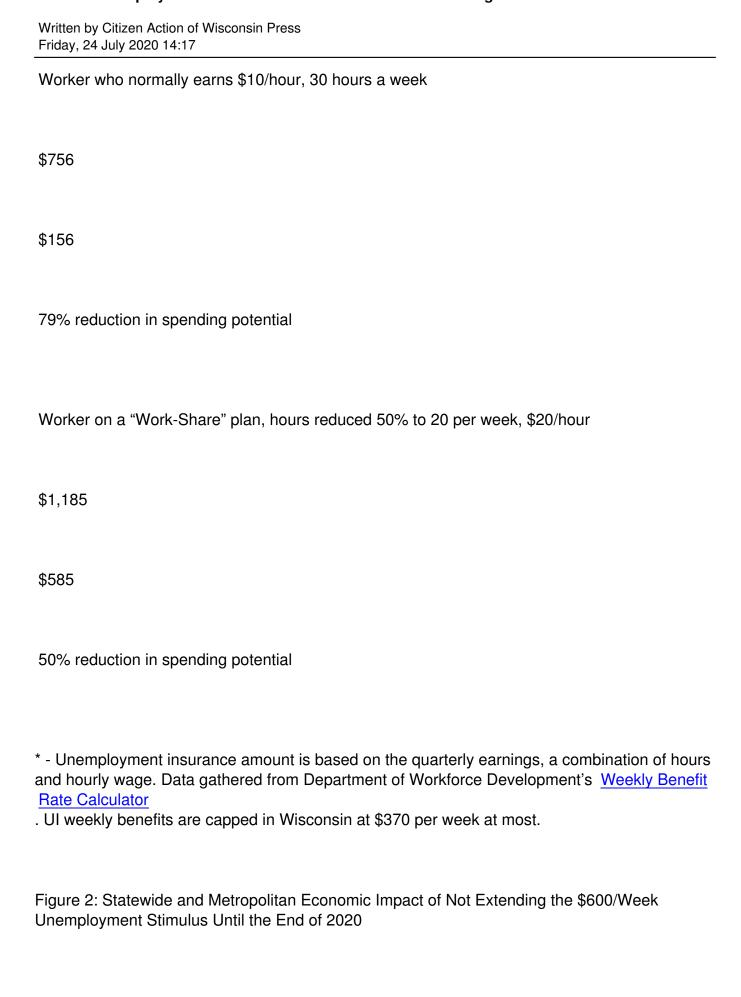
For workers, the drop in the \$600 enhanced UI stimulus weekly will result in an over 60% drop in weekly earnings for those out-of-work. (Figure 1)

Statewide, Wisconsin could expect to see a loss of 65,635 jobs over the rest of the year by a drop in consumer demand from the ending of the \$600-per-week federal support to out-of-work Wisconsinites. (Figure 2)

At current levels of unemployment, \$3.1 billion in federal funds will be taken out of the pockets of working people and local Wisconsin economies from August through December. An extension through the end of the year is included in the HEROES Act passed by the House of Representatives in May but stalled by the U.S, Senate and the President. (Figure 2)

Because metropolitan areas often cover large regions, county level unemployment figures alone do not fully capture the impact. The 3 metropolitan areas most impacted are Greater Milwaukee (20,458 jobs at risk), Greater Madison (6,842 jobs at risk) and Greater Green Bay (3,238 jobs at risk).



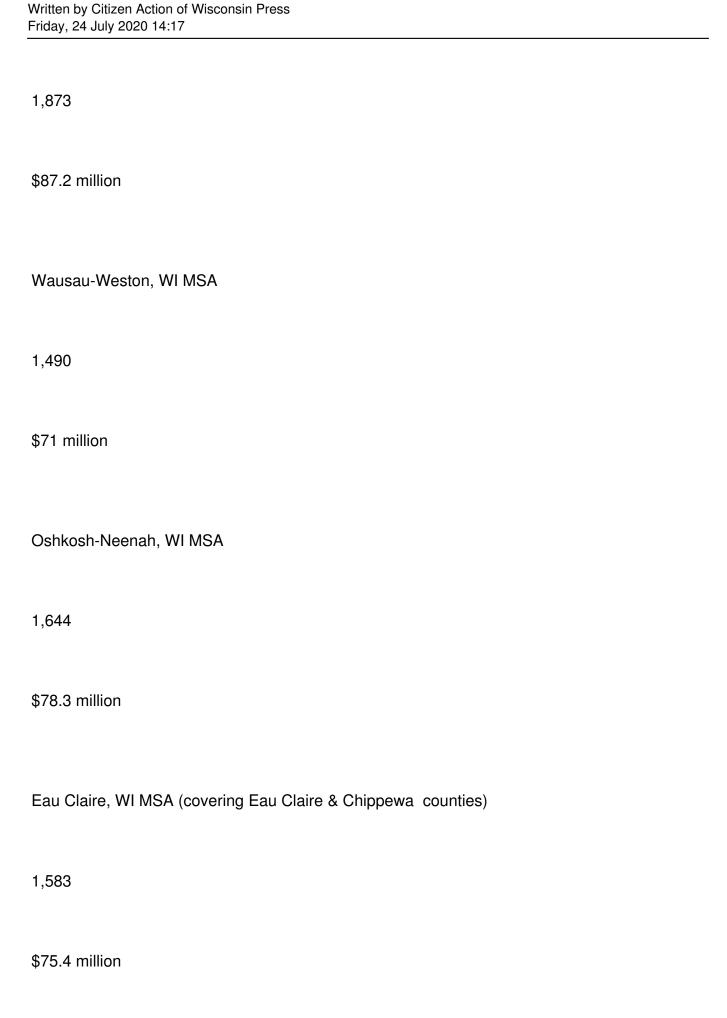


Written by Citizen Action of Wisconsin Press

Friday, 24 July 2020 14:17
Metropolitan Statistical Area (MSA)
Jobs at Risk
Federal \$ Taken from Wisconsin Working Families
STATEWIDE
65,635 jobs
\$3.1 billion not coming to families
Milwaukee-Waukesha, WI MSA (covering Milwaukee, Waukesha, Washington & Ozaukee counties)
20,458
\$975.1 million
Madison, WI MSA (covering Dane, Iowa, Columbia & Green counties)
6,842

Written by Citizen Action of Wisconsin Press

Friday, 24 July 2020 14:17
\$326 million
Green Bay MSA (covering Brown, Oconto & Kewaunee counties)
3,238
\$154.3 million
Appleton, WI MSA (covering Outagamie & Calumet counties)
2,344
\$111.7 million
Racine, WI MSA
2,204
\$105 million
Janesville-Beloit, WI MSA





Written by Citizen Action of Wisconsin Press Friday, 24 July 2020 14:17 ** - Methodology: Using the state-level calculation of job loss from the Economic Policy Institute , we estimate the local impact through adjusting for the proportion of unemployed Wisconsin workers eligible for the \$600-per-week benefit by multi-county Metropolitan Statistical Area (MSA). MSA's are preferred as they better capture the flow of money between adjacent communities and local economies. *** - Based on DWD UI Week 26 estimate of weekly claim recipients by county, grouped by MSA, multiplied the number of weeks remaining in 2020 and by \$600 per week. Figures may be low, as they do not count residents waiting for unemployment determinations and UI funds. Figure 3:Number of Residents Unemployed by County, as of DWD Week 26, and Estimate of Jobs at Risk Per County from End of \$600 Unemployment Stimulus. County Estimated Job Loss from Conclusion of \$600/week* Weekly unemployment claims as of DWD UI Week 26** Adams 109 jobs at risk 375 people unemployed

Written by Citizen Action of Wisconsin Press

Friday, 24 July 2020 14:17 Ashland 197 681 Barron 337 1,164 Bayfield 121 419 Brown 2,821

Written by Citizen Action of Wisconsin Press Friday, 24 July 2020 14:17
9,744
Buffalo
75
260
Burnett
99
341
Calumet
558
1,929
Chippewa

Written by Citizen Action of Wisconsin Press Friday, 24 July 2020 14:17
550
1,901
Clark
221
762
Columbia
711
2,456
Crawford
131
453
100

Written by Citizen Action of Wisconsin Press

Friday, 24 July 2020 14:17

Dane		
5,604		
19,354		
Dodge		
778		
2,687		
Door		
259		
894		
Douglas		

Written by Citizen Action of Wisconsin Press Friday, 24 July 2020 14:17
276
954
Dunn
345
1,190
Eau Claire
1,033
3,567
Florence
12
43

Written by Citizen Action of Wisconsin Press

Friday, 24 July 2020 14:17

Fond du Lac		
874		
3,020		
Forest		
140		
485		
Grant		
359		
1,240		
Green		
257		

Written by Citizen Action of Wisconsin Press Friday, 24 July 2020 14:17

889	
Green Lake	
152	
524	
lowa	
270	
931	
Iron	
53	
184	

Written by Citizen Action of Wisconsin Press Friday, 24 July 2020 14:17
Jackson
285
984
Jefferson
710
2,453
Juneau
301
1,039
Kenosha
1,498

Written by Citizen Action of Wisconsin Press

riday, 24 July 2020 14:17
,174
Kewaunee
34
62
a Crosse
,160
.,007
afayette
07
68
anglade

Written by Citizen Action of Wisconsin Press Friday, 24 July 2020 14:17
161
557
557
Lincoln
269
930
Manitowoc
899
3,106
Marathon
1,490
5.146
5,146

Written by Citizen Action of Wisconsin Press

Friday, 24 July 2020 14:17

Marianus		
Marinette		
362		
1,250		
Marquette		
141		
488		
Menominee		
87		
301		
Milwaukee		

Written by Citizen Action of Wisconsin Press Friday, 24 July 2020 14:17
14,475
49,994
Monroe
336
1,161
Oconto
283
979
Oneida
309
1,066

Written by Citizen Action of Wisconsin Press

Friday, 24 July 2020 14:17

Outagamie		
1,786		
6,167		
Ozaukee		
829		
2,862		
Pepin		
40		
137		
Pierce		
236		

Written by Citizen Action of Wisconsin Press

Friday, 24 July 2020 14:17


816		
Polk		
305		
1,055		
Portage		
708		
2,445		
Price		
109		
377		

Written by Citizen Action of Wisconsin Press

Friday, 24 July 2020 14:17 Racine 2,204 7,613 Richland 126 435 Rock 1,873 6,468 Rusk 95

Written by Citizen Action of Wisconsin Press Friday, 24 July 2020 14:17
328
Sauk
890
3,075
Sawyer
150
519
Shawano
362
1,250
Sheboygan

Written by Citizen Action of Wisconsin Press Friday, 24 July 2020 14:17
1,030
3,556
St. Croix
576
1,989
Taylor
113
391
Trempealeau
272
940



Written by Citizen Action of Wisconsin Press Friday, 24 July 2020 14:17
774
2,675
Washburn
147
506
Washington
1,296
4,477
Waukesha
3,859
13,328

Written by Citizen Action of Wisconsin Press

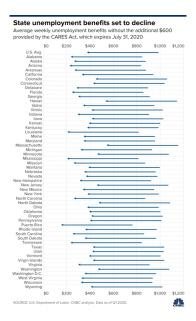
Friday, 24 July 2020 14:17

Waupaca		
392		
1,355		
Waushara		
194		
670		
Winnebago		
1,644		
5,677		
Wood		
526		

1,817

- * Methodology: Using the state-level calculation of job loss from the <u>Economic Policy Institute</u>, we estimate the local impact through adjusting for the proportion of unemployed Wisconsin workers eligible for the \$600-per-week benefit by county. While county level spill-overs no doubt occur (money is not only spent in the county one lives in) we assume spillovers occur in both directions between counties.
- ** Source: Wisconsin Department of Workforce Development (DWD) Wisconsin Unemployment Insurance Initial and Weekly Claims Filed, UI Week 26
- *** DWD statistics do not account for the county of origin for all UI recipients.

Figure 4: Wisconsin UI Weekly Benefit Rate Compared to Other States, National Average



Written by Citizen Action of Wisconsin Press Friday, 24 July 2020 14:17

